

Bristol Dining Chairs Assembly Guide





Hardware Included



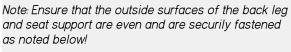


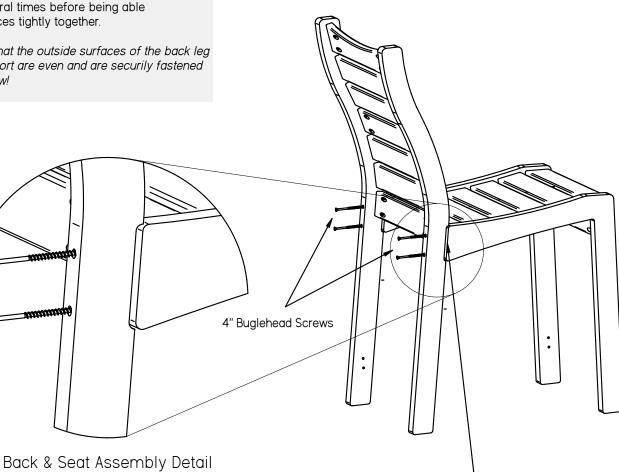
When tightening screws

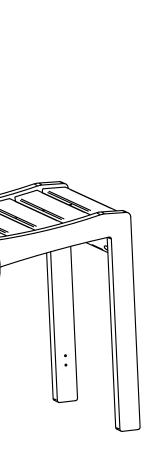
or lags, DO NOT OVER-**TIGHTEN** to avoid stripping their hold on the material!



Fasten the back to the seat by fitting the seat supports into the cutouts in the back legs. Using the #2 square drive bit, drive 4 - 4" buglehead screws into the predrilled holes in the back legs. You may need to reverse your drill several times before being able to pull the pieces tightly together.







Step 2
For Dining Height Chairs Only

